

10.4 Multi-Color LCD RADAR

Model 1835/1935/1945












Bringing a New Level of Quality, Operability, and Reliability into Marine Radar.

Furuno's new Radar series, 1835/1935/1945, is a high contrast 10.4" color LCD radar designed for a wide range of vessels including pleasure craft, fishing boats and work boats.

These new Radars offer crystal clear target presentation with automatic Gain, Sea and Rain controls to deliver a noise-free Radar presentation. It features superb detection of even small targets both at short and long ranges. It also incorporates new display modes (ex. True View Mode, Full Screen Mode) which will assist with safe navigation. The 1835/1935/1945 series allows you to see far away objects before they are visible and allows you to see in the dark, fog or during periods of obstructed visibility in any weather condition.

These Radars can be inter-connected with other navigation equipment, chart plotters and sounders, through Furuno's programmable NMEA 0183 interface, which affords operators the ability to expand their boat's system as needed.















- Easy-to-install 10.4" portrait color LCD (350 cd) display
- ▶ Bonded LCD provides clear view in all weather conditions
- ► Stable AIS/Target Tracking with zoom display function
- Full Screen Mode lets operators observe a wider range around the vessel
- ▶ Enhanced auto tuning/gain/anti-clutter controls
- **Echoes in yellow, green, orange or multiple colors**

MODEL 1835 and FCV-295 Helm Solution The cosmetic design of the 1835/1935/1945 Radar series matches with that of the FCV-295 digital echo sounder with 10.4" bonded LCD. Installed side-by-side, they will enhance the look of your helm.

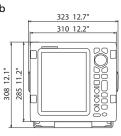
COLOR LCD SOUNDER

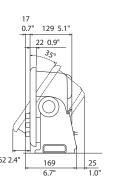


10.4 Multi-Color LCD RADAR 1835/1935/1945

Display Unit

RDP-152 5.4 kg 11.9 lb



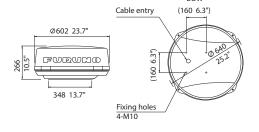


⇒ROW

Antenna Unit

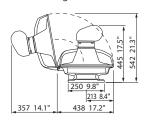
RSB-0071 8 kg 17.6 lb

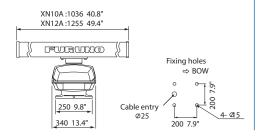




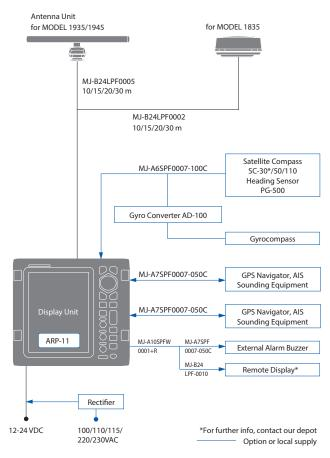
Antenna Unit

XN10A: 22 kg 48.5 lb XN12A: 25 kg 55.1 lb






INTERCONNECTION DIAGRAM




AIS / Target Tracking (TT) Display*

Up to 100 AIS and 10 TT targets can be tracked and overlaid on the Radar screen to assist the operator in tracking vessel movements. Since AIS works by a VHF transceiver system, a variety of navigational information such as vessel name, speed, ROT, draft, and the destination of the selected targets can be included in real time. Unlike TT targets, AIS targets are visible even if they are located behind large ships or islands.


* Optional supply required



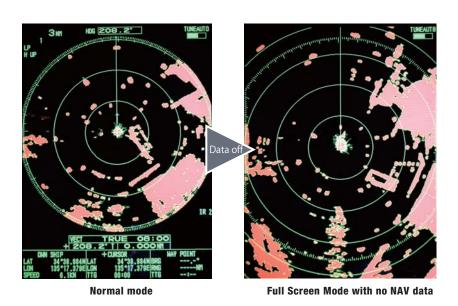


Full Screen Mode

With Full Screen Mode, the entire screen is filled with an echo image. Full-screen echo presentation capability allows the operator to observe a wider overview of the surrounding area.



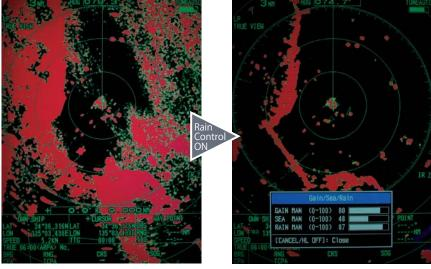
Full screen mode

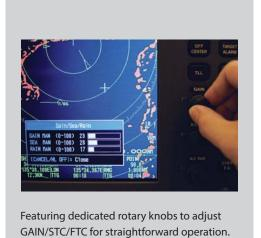


There is also an option to clear the navigation data on the Radar display. Individual navigation data can be easily toggled ON or OFF in the dedicated menu.

Anti-Clutter Controls

Adding to the enhanced auto clutter controls, dedicated rotary knobs are provided for the suppression of unwanted echoes from sea clutter, rain and other forms of precipitation. Anti-clutter settings can be adjusted manually to remove sea and rain clutter from the Radar screen to gain a clearer view of Radar targets.





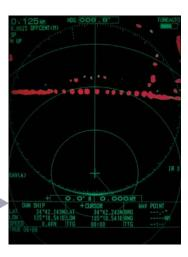
Rain disturbs target recognition on the Radar screen.

Short Range Target Discrimination

With its advanced signal processing technology, the 1835/1935/1945 series demonstrates substantial increases in target detection, particularly in close range. As shown in the pictures on the right, the Radar clearly displays thin piers from a very short distance.

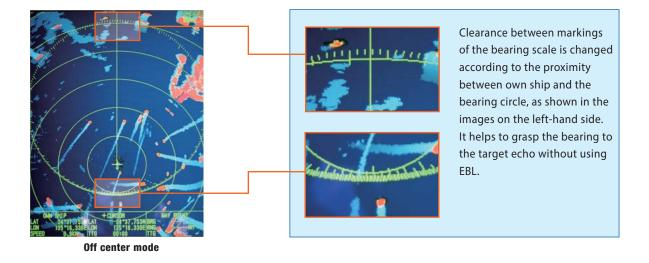


Thin piers standing in front of a beach.



Off Center Mode

With a push of the "OFF CENTER" button, own ship position is shifted to a pre-registered point on the screen. This allows the operator to focus on a specific area ahead of or around the vessel without losing track of the position.



SPECIFICATIONS OF MODEL 1835/1935/1945

ANTENNA RADIATOR

Type

MODEL 1835 Printed array

MODEL 1935/1945 Slotted waveguide array

Length and Rotation Speed

 MODEL 1835
 Radome 60 cm (RSB-0071) 24 RPM

 MODEL 1935
 Open 100 cm (XN10A) 24 or 48 RPM

 MODEL 1945
 Open 120 cm (XN12A) 24 or 48 RPM

Wind Load (for MODEL 1935/1945)

24 RPM 100 kn relative wind 48 RPM 70 kn relative wind

Beamwidth

ANT9210: Hor. 4.0°, Vert. 20°

XN10A: Hor. 2.4°, Vert. 22°

XN12A: Hor. 1.9°, Vert. 22°

RF TRANSCEIVER

Frequency 9410 \pm 30 MHz (X-band)

Output Power

MODEL 1835/1935 4 kW MODEL 1945 6 kW

DISPLAY

Screen Size 10.4" color LCD

Pixel Number 640 (H) x 480 (V), VGA

Effective Diameter 158 mm

Display Modes Head-up, Course-up*, North-up*,

True view*, True motion**

* Heading data required

** Heading and position data required

Range Units nm, sm, km

Range Scales and Range Ring Intervals (nm)

Range: 1/16, 1/8, 1/4, 1/2, 3/4, 1, 1.5, 1.6, 2, 3,

3.2, 4, 6, 8, 12, 16, 24, 32, 36, 48*, 64**

Rings: 1/32, 1/16, 1/8, 1/4, 1/2, 0.8, 1, 2, 3, 4,

6, 8, 12*, 16**

* For MODEL 1935/1945

** For MODEL 1945

Minimum Range 25 m Range Discrimination 25 m

Echo Trails

Type True or relative trails

Trail Length: 15, 30 sec., 1, 3, 6, 15, 30 min.,

or continuous Trail

Trail Width: Narrow, Normal

Target Tracking (Required optional board ARP-11)

Acquisition: Auto, Manual Number of targets: 10 targets max

All brand and product names are registered trademarks, trademarks or service marks of their respective holders.

AIS Functions (Data input from AIS is required)

Symbols: Sleeping, Activated, Dangerous, Selected, Lost targets Number of targets: 100 targets max.

INTERFACE

Input AD-10 or IEC 61162 NMEA0183 Ver. 1.5/2.0/3.0

Output IEC 61162 NMEA0183 Ver. 1.5/2.0/3.0

ENVIRONMENT

Temperature

Antenna Unit: -25°C to +55°C (-13°F to +131°F)

Display Unit: -15°C to +55°C (5°F to +131°F)

Waterproofing

Antenna Unit: IEC60529 IP26
Display Unit: IEC60529 IP55

POWER SUPPLY

MODEL 1835 12-24 VDC: 4.1-2.0 A

MODEL 1935 12-24 VDC: 6.8-3.3 A for 24 rpm

8.2-3.8 A for 48 rpm

MODEL 1945 12-24 VDC: 7.3-3.5 A for 24 rpm

8.8-4.1 A for 48 rpm

EQUIPMENT LIST

Standard

Display Unit
 Antenna Unit (Specify when ordering)
 unit
 unit

3. Antenna Cable

MODEL 1835 10, 15, 20 or 30 m 1 pc MODEL 1935/1945 10, 15, 20 or 30 m 1 pc

4. Power Cable 5 m 1 pc.

5. Installation materials and spare parts 1 set

Option

1. Auto Plotter ARP-11

2. Rectifier

 MODEL 1835
 PR-62

 MODEL 1935/1945
 RU-3423

 3. External Alarm Buzzer
 OP03-21

4. Interface Cable

MJ-B24LPF0010 10, 20, or 30 m

MJ-A7SPF0007-050C 5 m MJ-A6SPF0007-100C 10 m MJ-A10SPFW0001+R 0.2 m

5. Antenna Bracket (for MODEL 1835) OP03-92

SPECIFICATIONS SUBJECT TO CHANGE WITHOUT NOTICE
PLEASE READ MANUAL BEFORE USING THE UNIT

FURUNO ELECTRIC CO., LTD.
Japan | www.furuno.com
FURUNO U.S.A., INC.
U.S.A. | www.furunousa.com
FURUNO PANAMA S.A.
Republic of Panama | www.furuno.com.pa
FURUNO (UK) LIMITED
U.K. | www.furuno.co.uk
FURUNO NORGE A/S
Norway | www.furuno.no

Beware of similar products

FURUNO DANMARK A/S
Denmark | www.furuno.dk
FURUNO SVERIGE AB
Sweden | www.furuno.se
FURUNO FINLAND OY
Finland | www.furuno.fi
FURUNO POLSKA Sp. Z o.o.
Poland | www.furuno.pl
FURUNO DEUTSCHLAND GmbH
Germany | www.furuno.de

FURUNO FRANCE S.A.S.
France | www.furuno.fr
FURUNO ESPAÑA S.A.
Spain | www.furuno.es
FURUNO ITALIA S.R.L.
Italy | www.furuno.gr
FURUNO HELLAS S.A.
Greece | www.furuno.gr
FURUNO (CYPRUS) LTD
CORDUS LYMONE furuno com or

FURUNO EURUS LLC
Russian Federation | www.furuno.ru
FURUNO SHANGHAI CO., LTD.
China | www.furuno.com/cn
FURUNO CHINA CO., LTD.
Hong Kong | www.furuno.com/cn
FURUNO SINGAPORE
Singapore | www.furuno.sa

PT FURUNO ELECTRIC INDONESIA Indonesia | www.furuno.id